Improvements in Reverse Phase Medium Pressure Liquid Chromatography (MPLC)

TELEDYNE ISC0 Everywhereyoulook[™]

as an Alternative to Preparative HPLC

Overview

Preparative HPLC has long been a mainstay in organic chemistry labs for purifying compounds on reverse phase. New Flash chromatography systems (MPLC) with higher pressures and flow rates, such as the Combi*Flash* Rf, allow the use C18 columns with reduced particle size to give results approaching those of preparative HPLC systems. Purifications of various compounds were compared using the Combi*Flash* Rf system, and high performance Redi*Sep* Rf Gold C18, standard Redi*Sep* Rf C18, and prep HPLC columns.

Discussion-Comparison of Preparative HPLC to Flash

Flexibility-able to switch solvent systems

Teledyne Isco's Combi*Flash* Rf system can be changed easily between normal and reverse phase solvent systems with little more than a flush of the system with a solvent miscible to both solvent systems used. HPLC systems are generally configured only to run reverse phase C18 chromatography.

Sample Loading Options

Combi*Flash* MPLC systems allow a variety of loading techniques. Samples can be dissolved then adsorbed on a variety of materials prior to loading or injected as a liquid. The main advantage of MPLC injection mechanisms is the high sample recovery. The compounds are easily transferred to the column during the sample run.

Solid Load Cartridges – Solid loading has many advantages over liquid injection. It makes the best use of the automation capabilities of modern MPLC instruments such as the Combi*Flash* Rf. Solid loading allows "walk-away" automation where the sample is placed on the system, the user presses a button to start the run, then walks away to work elsewhere. The system equilibrates the column, loads the sample, collects the peaks and re-equilibrates the column without further intervention. Solid load cartridges allow compounds that have limited solubility in the mobile phase to be easily loaded into a MPLC system without also injecting a slug of strong solvent that reduces column effectiveness. HPLC systems require the compounds to be completely soluble for injection, thus requiring strong solvents which reduce the ability of the mixture to initially bind to the column. There are many sorbent choices for solid load cartridges. Compounds loaded onto C18 columns can be adsorbed onto Celite; this material weakly interacts with most compounds so they elute onto the column easily. C18 cartridges are also available as a disposable pre-column to extend the life of the C18 column. For normal phase purification, compounds can be adsorbed onto silica, Celite, or other materials.

Compounds can be loaded onto solid load cartridges pre-packed with celite or C18. Typically, the material is dissolved in the strong solvent and air is blown through the cartridge (often using a vacuum) to dry the strong solvent. The Teledyne Isco Solid Load Cartridge Dryer (60-2200-010) allows fast drying of multiple samples on a vacuum system.

Liquid Loading – Liquid loading is also an option on flash systems. The sample is injected directly onto the column, or through the valve on Combi*Flash* systems with a syringe. By washing, and applying the wash to the column, nearly 100% of the compound is transferred for purification.

Filtering of Solvents

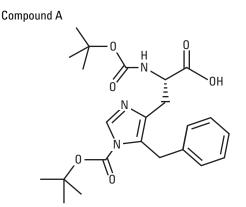
MPLC systems do not require that solvent be filtered or degassed. The pumps are robust and are designed to tolerate a small amount of particulates in the solvent. Air bubbles do not cause MPLC systems to lose their prime. Since solvents do not need filtering, there is less time required to start purification.

Chromatography Application Note AN49

Results and Discussion

Comparison of Redi*Sep* Rf C18, Redi*Sep* Rf Gold C18, and HPLC

A mixture containing 5-benzyl-N- α -N-im-di-*t*-Boc-L-His¹ (Compound A) was purified on a Combi*Flash* Rf system using high performance Redi*Sep* Rf Gold C18 and standard Redi*Sep* Rf C18 columns. The solvent system was 5–95% ACN:H₂O) both containing 0.1% TFA. All experiments were performed with a detection wavelength of 214 nm. Figures 1 and 2 demonstrate that the Redi*Sep* Rf Gold C18 column allowed much higher loading and provided a sharper peak as compared to a standard Redi*Sep* Rf C18 column.



(S)-3-[5-benzyl-1-(*tert*-butoxycarbonyl)-1*H*-imidazol-4-yl]-2-*tert*-butoxycarbonylamino)propanoic acid

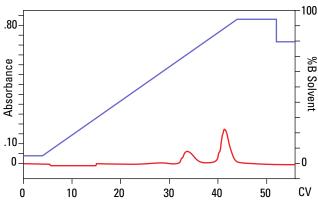


Figure 1: Combi*Flash* Rf system chromatogram of 10 mg purification of Compound A on a 13g Redi*Sep* Rf C18 column

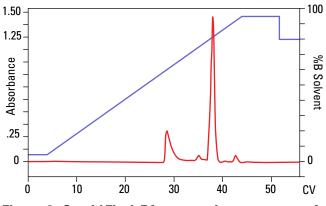


Figure 2: Combi*Flash* Rf system chromatogram of 46 mg purification of Compound A on a 15.5g Redi*Sep* Rf Gold C18 column

The mixture was also purified on an HPLC system using the same solvent system (Figure 3).

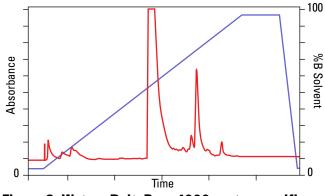


Figure 3: Waters DeltaPrep 4000 system purification of 10 mg sample of Compound A using a Vydac 10x250 mm column, 5µ particle size

Time Savings — The Combi*Flash* Rf system was able to purify five samples in the time required to complete the first sample on the HPLC system. In the time required to filter the solvent and sample for prep HPLC, the Combi-*Flash* Rf system completed the first two purifications. After the sample was injected on the prep HPLC system, three additional samples were purified on the Combi-*Flash* Rf system by the time the prep HPLC run was complete — over a 13-fold increase in productivity.

The collaboration of Dr. David Smith at Creighton University, School of Pharmacy, is gratefully acknowledged.

Compound Purity – The Combi*Flash* Rf system yielded purified compounds with the same purity profile as the prep HPLC system. The main products from the high performance Redi*Sep* Rf Gold C18 column and the Vydac column were run on an analytical system (Waters 484 Detector with 600E Controller, 600 Pump, HP 3395 Integrator with a Waters Symmetry 300Å, $5\mu 4.6 \times 250$ mm column. Gradient from 5–100% ACN in H₂O, both containing 0.1% TFA over 30 minutes). The analytical HPLC of both purifications (Figures 4 and 5) are identical.

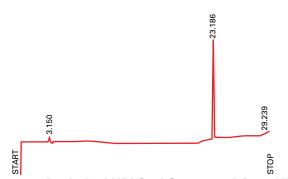


Figure 4: Analytical HPLC of Compound A purified by a Combi*Flash* Rf system using a Redi*Sep* Rf Gold C18 column

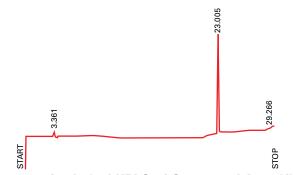


Figure 5: Analytical HPLC of Compound A purified on a DeltaPrep 4000 system using a Vydac 10x250 mm column, 5µ particle size

Purification of Protected Aminoglycoside Antibiotics on a Combi*Flash* Companion[®]

The optimal flow rate for Redi*Sep* Rf Gold C18 columns is similar to that of silica columns of a similar dimension—35 mL/minute for the 15.5 gram column. However, some older flash systems are unable to run at optimal flow rates due to the back pressure generated. The Combi*Flash* Companion system is limited to 50 psi back pressure, or a 26 mL/minute flow rate for the high performance Redi*Sep* Rf Gold C18 column. Despite the lower flow rate, high performance C18 columns still show improved resolution compared to standard C18 Flash columns on a Combi*Flash* Companion system.

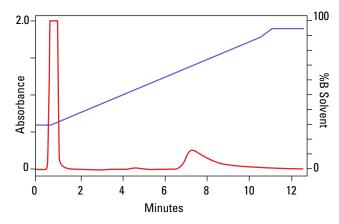


Figure 6: Protected Aminoglycoside purified on a standard C18 Flash column on a Combi*Flash* Companion system

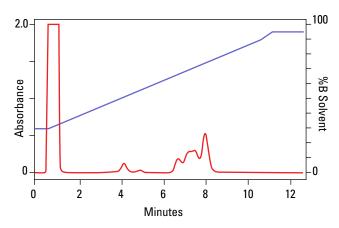


Figure 7: Protected Aminoglycoside purified on a Redi*Sep* **Rf Gold C18 Flash column** on a Combi*Flash* Companion system

Conclusion

The combination of high performance Redi*Sep* Rf Gold C18 columns and Combi*Flash* systems together provide purification on reverse phase that approaches results from prep HPLC. The Combi*Flash* Rf system is

Table 1: RediSep Rf C18 Columns

easy to setup and use. The software is intuitive, allowing high productivity even from occasional users. The integrated design saves valuable bench space.

Sample Size	Column Size	Teledyne Isco Part Number	Description	
4.3-86 mg	4.3 g	69-2203-410	4.3 g C18 column, package of 2.	
13 – 260 mg	13 g	69-2203-411	13 g C18 column, package of 1.	
26 – 520 mg	26 g	69-2203-412	26 g C18 column, package of 1.	
43 – 860 mg	43 g	69-2203-413	43 g C18 column, package of 1.	
86 mg – 1.72 g	86 g	60-2203-416	86 g C18 column, package of 1.	
130 mg – 2.6 g	130 g	69-2203-414	130 g C18 column, package of 1.	
240 – 4.8 g	240 g	69-2203-418	240 g C18 column, package of 1.	
360 mg – 7.2 g	360 g	69-2203-415	360 g C18 column, package of 1.	

Table 2: RediSep Rf Gold High Performance C18 Columns

Sample Size	Column Size	Teledyne Isco Part Number	Description
4.3 – 110 mg	5.5 g	69-2203-328	5.5 g High Performance C18 columns, package of 2 columns.
13 – 300 mg	15.5 g	69-2203-334	15.5 g High Performance C18 column, package of 1 column.
26 – 600 mg	30 g	69-2203-335	30 g High Performance C18 column, package of 1 column.
43 – 1000 mg	50 g	69-2203-336	50 g High Performance C18 column, package of 1 column.
86 mg – 2 g	100 g	69-2203-337	100 g High Performance C18 column, package of 1 column.
130 mg – 3 g	150 g	69-2203-338	150 g High Performance C18 column, package of 1 column.
240 – 5.5 g	275 g	69-2203-339	275 g High Performance C18 column, package of 1 column.
360 mg – 8.3 g	415 g	69-2203-341	415 g High Performance C18 column, package of 1 column. Contact factory for availability.

Table 3: RediSep Rf Empty and C18 Prepacked Solid Load Cartridges

Cartridge Size	Teledyne Isco Part Number	Description
5 g	69-3873-235	Empty universal Rf sample load cartridges (holds up to 5 gram), package of 30. $^{ m a}$
25 g	69-3873-240	Empty universal Rf sample load cartridges (holds up to 25 gram), package of 30. ^a
65 g	69-3873-225	Empty Rf sample load cartridges (holds up to 65 gram), package of 12.
5 g	69-3873-237	Prepacked universal Rf sample load cartridge, 5 gram C18, package of 5. ^a
25 g	69-3873-242	Prepacked universal Rf sample load cartridge, 25 gram C18, package of 4. ^a

a. These cartridges (200 psi, one-piece design with locks, no sleeve) require a new Solid Load Cartridge Cap (SLCC) on CombiFlash Rf systems. Part Numbers: 5 g SLCC, 60-5237-047; 25 g SLCC, 60-5237-048.

> CombiFlash, RediSep, and Companion are registered trademarks of Teledyne Isco, Inc. All other trademarks are the property of their respective holders.

> > Last modified November 8, 2012

Teledyne ISCO

P.O. Box 82531, Lincoln, Nebraska, 68501 USA Toll-free: (800) 228-4373 • Phone: (402) 464-0231 • Fax: (402) 465-3091 www.teledyneisco.com

Teledyne ISCO is continually improving its products and reserves the right to change product specifications, replacement parts, schematics, and instructions without notice.

